# **IJESRT**

# INTERNATIONAL JOURNAL OF ENGINEERING SCIENCES & RESEARCH TECHNOLOGY

Designing an Automated Robotic Cart which can Ascend and Descend the Stairs Successfully

## Karthikeyan. R\*, Govindaraj. B

\*Assistant Professor, Department of Mechanical Engineering, PSNA college of Engineering and

Technology, Dindigul, India

Assistant Professor, Department of Mechanical Engineering, NPR college of Engineering and

Technology, Natham, India

## Abstracts

Stair climbing mechanism is a very challenging mechanism in robotic applications. I wanted to design a stair climbing robotic cart which can climb the stairs successfully with the capability of caring 500 kgs. This ascending and descending mechanism increases the freedom of mobility for aged and handicapped person as heavy objects can be shifted from ground floor to top floor to the stairs.

conne

Keywords: Stair climber, robotic cart, ascending mechanism, descending mechanism, mobility.

#### Introduction

The cart is usually deigned for transport purpose with two wheels pulled by a pair of animals. In such a way, my estimated robotic cart consists of pair of wheels at front which pulls the tracked wheels of rear part. The front wheel moves first and provides order or information to rear tracked wheels to move on. It's like commander and soldiers bond in army in which the soldiers only believe or obey the orders given by the commander. I going to mount suitable sensors in front part or commander part and also I firmly believe that it will provide accurate information about the environment to the rear tracked wheels.



Figure debits the front or commander portion of the robotic cart.

Suitable motor actuators, sensors are used to establish a good connectivity between the two portions.

# Communications between them is as follows:

A perfect result can be obtained only by perfect

ctivity	and	by	perfect	communications	communications.		
mark/ Initia	in the Ca	201 B2	35	The stress It may			

Front part/	Initiate the	Start to move	Moves	It stops	It moves on
commander	motor	and also send	forward until	& gives	giving
part	Ļ	the message	sensing the	message to	backup
Rear	Receive	Ļ	collision	rear wheel	message
part/soldier	message	Receives the	ŧ	L	<b>.</b>
part	and start to	message and	Moves on	Receive the	•
	initialize	moves on	continuously	message and	It moves
				stop at once	forward

#### Robotic cart design methodology:

The design aspects of stair climbing robotic cart are as follows

- > A triangular wheel design
- An appropriate sensor
- Mechanism to transmit power from motor
- Tracked rear wheel design.

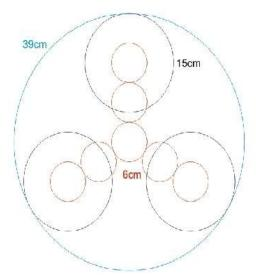
## A Triangular wheel design:

The designing of the wheel was done according to an average of width x height of a stair.it was decided to use aluminium for triangular plate and pulley due to its durability, strength and lightweight. Once the pulleys and plates are made, holes are drilled in the plates. Bushes are attached to provide the freedom of mobility. Next sprockets were added. They were attached to motor shaft through a bush and crews which is fitted to one

http://www.ijesrt.com

# ISSN: 2277-9655 Scientific Journal Impact Factor: 3.449 (ISRA), Impact Factor: 2.114

pulley on each wheel. The bearing and bearing houses were attached. So that they can accommodate each other.



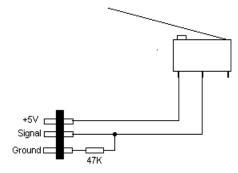
- If the robot is going up an incline of 30° then the additional torque required will be:
- sin 30° x 45Kg (robot weight) x 10cm (radius of the wheel in cm) = 0.5 x 45Kg x 10cm = 225 Kg.cm
- When the wheels get stuck and cannot turn then the entire Tri-wheel (blue) must rotate. The motor must now be able to lift the entire weight of the robot so now the additional torque required is:
- 45Kg (weight of the robot) x 27cm (radius of the entire tri-wheel) = 1215 Kg.cm.

#### An appropriate sensors:

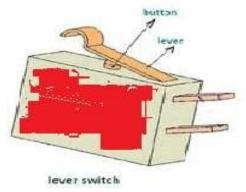
Without use of sensors, all robotic mechanisms are nothing. Two important sensors in robotic cart are

- 1. Bumping sensor,
- 2. Pyro electric infrared sensor (PIR).
- 2.2.1 Bumping sensor:

It is probably one of the easiest ways of lifting the robot to know it is collided with something. The simplest way



to do this is to fix a micro switch to the front part so that when it collides, the switch pushed in making an electrical connection.

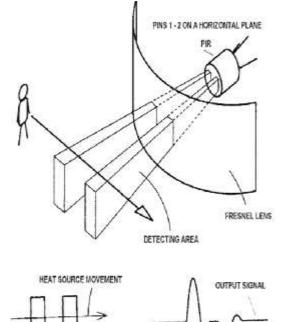


Micro switches are easy to connect to microcontrollers. They are ON and OFF making them digital.

Bump sensors can also be activated using spring mechanism.

#### Pyro electric infrared sensor (PIR):

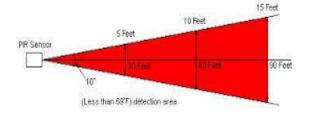
PIR sensor allows the robot to sense motion, almost always used to detect whether a human has moved in/out of the sensors range. They are small, inexpensive, low power and easy to use without wearing out.



It detects the levels of infrared radiation. Everything except something better emit higher radiation. Along with the PIR sensors is a bunch of

http://www.ijesrt.com

(C)International Journal of Engineering Sciences & Research Technology [290] supporting circuits, resistors and capacitors. It detects and provides signal when a person some other things has left or entered the area so that the cart can move on without colliding with each other.



- Size : Rectangular
- Price : Rs.600/-
- **Output:** Digital pulse high (3V) when triggered (motion detected) digital low when idle (no motion detected). Pulse lengths are determined by resistors and capacitors on the PCB and differ from sensor to sensor.
- Sensitivity range: up to 20 feet (6 meters) 110 degrees x 70 degrees detection range
- **Power supply:** 3.3V 5V input voltage,
- BIS0001 Datasheet (the decoder chip used)
- RE200B datasheet (most likely the PIR sensing element used)
- NL11NH datasheet (equivalent lens used)
- Parallax Datasheet on their version of the sensor

#### Mechanism to transmit power from motor:


A theoretical analysis of locomotion begins with mechanics and physics generally balance is not a main concern.Since all wheels are in ground contact at all times. A suspension system is required to allow all wheels to maintain ground contact when the robot encounters uneven terrains.

Wheeled robot researchers are focuses on the problems of fraction, stability, manoeuvrability and control unit.

#### DC motor:

## Speed – Torque Curves

In constant speed applications, motors are defined in terms of horsepower (which is torque at a base speed). Servo motors normally operate over a wide speed range. The curves show continuous torque (define as torque which will not overheat the motor), and peak torque (defined as intermittent acceleration torque). ISSN: 2277-9655



It is also necessary to know the current and voltage required for the motor to operate. The curves have a scale that shows current required for any torque, and voltage required for any speed. As an example, an application requires a continuous torque of 1.5 (0.17 Nm) lb-in at a speed of 1500 RPM. The peak torque required for acceleration is 6 lb-in (0.67 Nm).

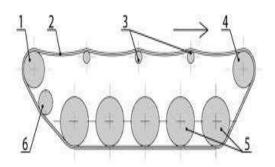
This curve shows that the M-2240-A will work in this application. The bus voltage required is 50VDC. The continuous and peak currents required is 1.7 and 6.7 amps. From this information, we select a TSD control (5 amps continuous, 10 amps peak) with an 115VAC input (50VDC Bus).



#### Tracked or rear wheel part:

Tracked (rear) wheels have a larger ground contact surface than wheeled vehicles and have more grips on stairs. It is because it has low centre of gravity, it can also resist up to 1000 kgs.

However analysis is limited to 2D, slippage, shocks and intermittent loss of track surface contact. Such phenomenon that is commonly encountered during stair climbing is neglected.

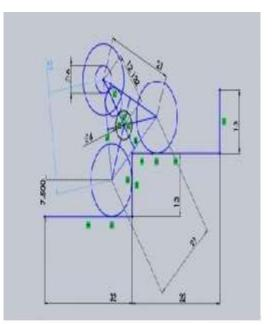


#### Working of robotic cart

It takes place stepwise. The robotic cart comes to rest momentarily after each step.

- Robot wheel touches the step (stair case).
- ✤ Lifting the front portion.
- Provides message to rear portion to lift
- ✤ Lifting the rear part.
- Following the above steps of the front part.
- The same mechanism used for descending the steps.

# ISSN: 2277-9655 Scientific Journal Impact Factor: 3.449 (ISRA), Impact Factor: 2.114



#### Conclusion

I have attempted to design stair climbing robotic cart for providing aid to aged and disable people. This attempt has been made to fabricate climbing mechanism with the available indigenous material and it is proved that the fabrication of stair climbing mechanism can be achieved. The final design of our robotic cart has a specific size of stair to work and it would be nice to expand this project to develop a structural model that could ascend and design a variety of stair dimensions.

#### References

- 1. Sascha A. Stoeter, Nikolaos Papanikolopoulos, "Autonomous Stair Climbing With Miniature Jumping Robots" in the proceedings ieee transactions on systems, man, and cybernetics—part b: cybernetics, vol. 35, no. 2, april 2005, pp-313-325.
- Sandeep H.Deshmukh, Devesh Yadav & BinniChowalloor, "Development of stair climbing transporter" in the National Conference on Mechanisms and Machines (NaCoMM07), IISc, Bangalore, India, December 12-13, 2007.
- 3. Shen-chiang chen, chih-chung ko, cheng-hsin li and pei-chun lin, "Stair climbing in a quadruped robot" in international journal of automation and smart technology, ausmt vol. 2 no.1 (2012).
- 4. D.Helmick, S. I. Roumeliotis, M. McHenry, and L. Matthies, "Multisensor, high speed autonomous stair climbing," in Proc. IEEE/RSJ

http://www.ijesrt.com

(C)International Journal of Engineering Sciences & Research Technology

International Conference on Intelligent Robots and Systems (IROS), vol. 1, Lausanne, Switzerland, 30 Sept.-5 Oct. 2002, pp. 733–742.

- A.Albert, M. Suppa, and W. Gerth, "Detection of stair dimensions for the path planning of a bipedal robot," in Proc. IEEE/ASME International Conference on Advanced Intelligent Mechatronics, vol. 2, Como, Italy, July 2001, pp. 1291–1296.
- P. Robler, S. A. Stoeter, P. E. Rybski, M. Gini, and N. Papanikolopoulos, "Visual servoing of a miniature robot toward a marked target," in Proc. IEEE Int. Conf. Digital Signal Processing, Santorini, Greece, Jul. 2002.
- H. Adachi, N. Koyachi, T. Arai, A. Shimiza, and Y. Nogami, "Mechanism and control of a leg-wheel hybrid mobile robot," in Proc. IEEE/RSJ Int. Conf. Intelligent Robots and Systems, vol. 3, Piscataway, NJ, Oct.1999, pp. 1792–1797.
- M. Bekker, Theory of land locomotion: The mechanics of vehicle mobility. University of Michigan Press, 1956.
- 9. iRobot Corporation. PackBot Homepage. <u>www.packbot.com</u>.
- O. Matsumoto, S. Kajita, and K. Komoriya, "Flexible locomotion control of a selfcontained biped leg- wheeled system," in Proc.IEEE/RSJ International Conference on Intelligent Robots and Systems (IROS), vol. 3, Lausanne, Switzerland, 30 Sept.-5 Oct. 2002, pp. 2599.
- Parveen Sharma, "Wheel Modification of a Wheel Type Stair Climber" in the International Journal of Engineering and Advanced Technology (IJEAT) ISSN: 2249 – 8958, Volume-3, Issue-2, December 2013.
- Loper: A Quadruped-Hybrid Stair Climbing Robot:- Sam D. Herbert, Andrew Drenner, and NikolaosPapanikolopoulos ,Department of Computer Science and Engineering University of Minnesota Minneapolis, MN 55455 2008 IEEE International Conference on Robotics and Automation Pasadena, CA, USA, May 19-23, 2008.
- K. Narendra Kumar, A. Gopichand, M. Gopala Anjaneyulu, B. Gopi Krishna, "Design and development of adjustable stair climbing robot" in IJRET: International Journal of Research in Engineering and Technology ISSN: 2319-1163, Volume: 02 Issue: 04 | Apr-2013,pp 470-475.